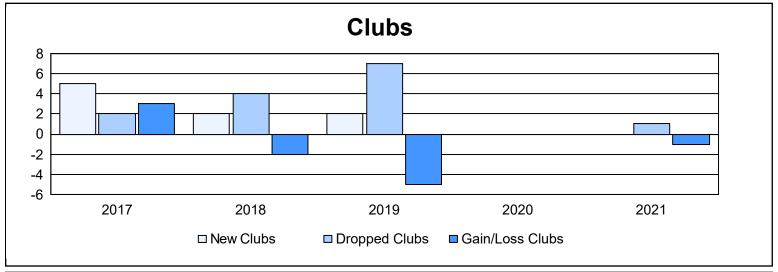
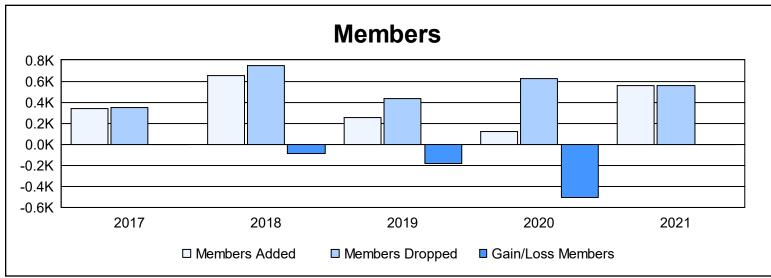
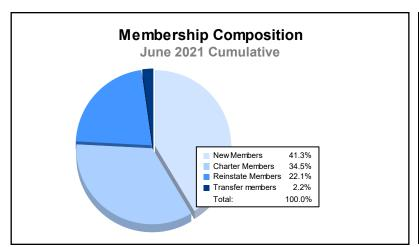
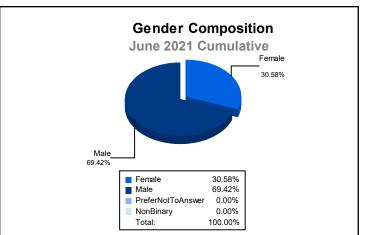
District 391 As of June 2021 Cumulative

Year	New Clubs	Dropped Clubs	Gain/ Loss Clubs	New Members	Charter Members	Reinstate Members	Transfer Members	Total Member Added	Total Members Dropped	Gain/ Loss Members
2016-2017	5	2	3	173	161	0	8	342	346	-4
2017-2018	2	4	-2	429	209	7	8	653	745	-92
2018-2019	2	7	-5	73	129	44	5	251	431	-180
2019-2020	0	0	0	31	46	25	14	116	620	-504
2020-2021	0	1	-1	230	192	123	12	557	562	-5
Average	2	3	-1	187	147	40	9	384	541	-157









MBR0065 Page 2 of 2 5/10/2022 2:55:43AM